

Q4 2023 OPERATIONAL UPDATE

4th of January 2024



DISCLAIMER

This presentation (the "Presentation") has been prepared by Salmon Evolution ASA. (the "Company" and together with is subsidiaries, the "Group") except where context otherwise requires, solely for information purposes. This Presentation, and the information contained herein, does not constitute an offer or invitation to sell, or any solicitation of any offer to subscribe for or purchase any securities of the Company and neither the issue of the materials nor anything contained herein shall form the basis of or be relied upon in connection with, or act as an inducement to enter into, any investment activity, and do not constitute or form part of any offer, invitation or recommendation to purchase, sell or subscribe for any securities in any jurisdiction.

This Presentation is furnished by the Company, and it is expressly noted that no representation, warranty, or undertaking, express or implied, is made by the Company, its affiliates or representative effectors, officers, employees, agents or advisers (collectively "Representatives") as to, and no reliance should be placed on, the fairness, accuracy, completeness or correctness of the information or the opinions contained herein, for any purpose whatsoever. Neither the Company nor any of its affiliates or representatives shall have any responsibility or liability whatsoever (for negligence or otherwise) for any loss whatsoever and howsoever arising from any use of this Presentation or its contents or otherwise arising in connection with this Presentation. The Presentation comprise a general summary of certain matters in connection with the Group and do not purport to contain all of the information that any recipient may require to make an investment decision. These materials have not been approved, reviewed or registered with any public authority or stock exchange. By attending a Presentation meeting or receiving these materials, you acknowledge that you will be solely responsible for your own assessment of the Company, the Group and its market position, and that you will conduct your own analysis and be solely responsible for forming your own view of the Company and its prospects. Each recipient should seek its own independent advice in relation to any financial, legal, tax, accounting or other specialist advice

This Presentation speaks as of the date hereof, All information in this Presentation is subject to updating, revision, verification, correction, completion, amendment and may change materially and without notice. None of the Company or its affiliates or representatives undertakes any obligation to provide the recipient with access to any additional information or to update this Presentation or any information or to correct any inaccuracies in any such information. The information contained in this Presentation should be considered in the context of the circumstances prevailing at the time and has not been, and will not be, updated to reflect developments that may occur after the date of this Presentation. These materials do not purport to contain a complete description of the Group or the market(s) in which the Group operates, nor do they provide an updated valuation of the Group. The analyses contained in these materials are not, and do not purport to be, appraisals of the assets, stock or business of the Group or any other person. The Company has not authorized any other person to provide any person to provide any appraisals of the assets are not authorized only information other persons may provide

Matters discussed in this Presentation may constitute or include forward-looking statements. Forward-looking statements are statements that are not historical facts and may include, without limitation, any statements preceded by, followed by or including words such as "aims", "anticipates", "believes", "can have", "continues", "could", "estimates", "expects", "intends", "likely", "may", "plans", "forecasts", "projects", "should", "target" "will", "would" and words or expressions of similar meaning or the negative thereof. These forward-looking statements reflect the Company's beliefs, intentions and current expectations concerning, among other things, the Company's potential future revenues, results of operations, financial condition, liquidity, prospects, growth and strategies. Forward-looking statements involve known and unknown risks and uncertainties because they relate to events and depend on circumstances that may or may not occur in the future. The forward-looking statements in this Presentation are based upon various assumptions, many of which are based, in turn, upon further assumptions that may not be accurate or technically correct, and their methodology may be forward-looking and speculative. Although the Company believes that these assumptions are inherently subject to significant known and unknown risks, uncertainties, contingencies and other important factors which are difficult or impossible to predict and are beyond its control. None of the Company or any of its Representatives provide any assurance that the assumptions underlying such forward-looking statements are free from errors nor do any of them accept any responsibility for the future accuracy of the opinions expressed in this Presentation or the actual occurrence of the forecasted developments. Forward-looking statements are not guaranteeing of future performance and such risks, uncertainties, contingencies and other important factors could cause the actual results of operations, financial condition and liquidity of the Company or the i

These materials are not intended for distribution to, or use by, any person in any jurisdiction where such distribution or use would be contrary to local laws or regulations, and by accepting these materials, each recipient confirms that it is able to receive them without contravention of any unfulfilled registration requirements or other legal or regulatory restrictions in the jurisdiction in which such recipients resides or conducts business. In member states and the European Economic Area ("EEA"), the materials are directed at persons, who are "qualified investors" as defined in Article 2(e) of the Prospectus Regulation (Regulation (Regulation (Regulation (Regulation (Regulation (Regulation of Regulation)), and in the United Kingdom only at (i) persons having professional experience in matters relating to investments who fall within the definition of "investment professionals" in Article 19(5) of the Financial Services and Markets Act 2000 (Financial Promotion) Order 2005 (the "Order"); or (ii) high net worth entities falling within Article 49(2)(a) to (d) of the Order; or (iii) other persons to whom it may otherwise be lawfully communicated. The materials do not constitute an offer to sell, or a solicitation of an offer to purchase, any securities in the United States, and the securities are ferred to herein have not been and will not be registered under the U.S. Securities Act of 1933, as amended (the "Securities Act") and may not be offered or sold within the United States absent registration or an applicable exemption from, or in a transaction not subject to, the registration requirements of the Securities Act. The materials are not for general distribution in or into the United States of America, but directed only at persons reasonably believed to be a "qualified institutional buyer", as defined in the Securities Act.

This Presentation is subject to Norwegian law, and any dispute arising in respect of this Presentation is subject to the exclusive jurisdiction of Norwegian courts with Romsdal City Court as first venue.



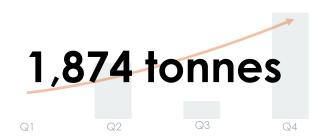
STRONG RESULTS AFTER FIRST FULL YEAR IN OPERATION

2023 in numbers

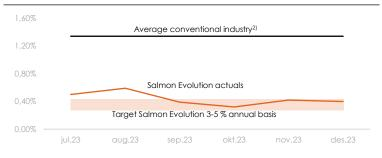
Net biomass growth¹⁾ (LW)



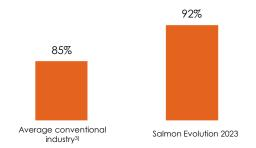
Harvest volume (HOG)



Seawater mortality per month



Superior grade share



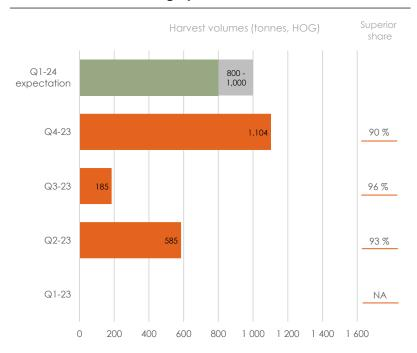


RECORD HIGH HARVEST VOLUMES IN Q4

Comment

- Total Q4 harvest volumes of 1,104 tonnes HOG with an average weight of ~3.5 kg HOG and a superior share of 90%.
- Average all-in price realization of NOK 76/kg¹⁾, reflecting that majority of volumes were harvested out in November.
- Batch 3 and 4 which was affected by the AGD event in Q2 are now fully harvested out. This has slightly impacted harvest weights and superior share.
- About 75% of batch 5 remaining for harvest in Q1 after harvest of one of the groups being pushed into Q1 to optimize harvest weights and price realization.
- Gradually increasing harvest weights expected going forward.
- Q1 harvest volumes expected in the range of 800-1,000 tonnes, which together with further biomass build-up will set the stage for a substantial increase in harvest volumes from Q2 and onwards.

Gearing up harvest volumes



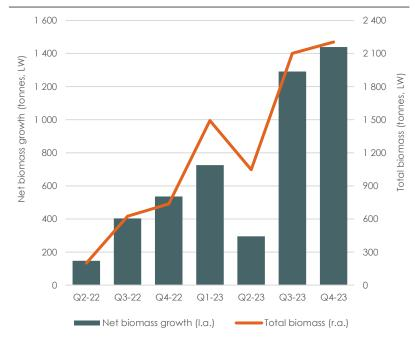


ENDING 2023 WITH ALL TIME HIGH BIOMASS

Comment

- Standing biomass of more than 2,200 tonnes LW as per 31 December 2023.
- All time high biomass production in Q4 with net biomass growth of 1,439 tonnes LW.
- High harvesting activity in November temporarily reducing biomass production during the quarter, but strong development in production towards the end of December and going into Q1.
- Good appetite and low mortality levels across the farm.
- Batch 9 stocked in October and batch 10 partially stocked in December with the remaining smolt planned stocked early January.
- Operations at smolt facility impacted by challenging weather conditions ahead of batch 10 smolt transport reducing initial stocking volumes somewhat, this is not expected to have any material impact on 2024 biomass production or harvest volumes.

Net biomass growth¹⁾ (LW) and standing biomass (LW)





SUMMARY & OUTLOOK

BIOLOGY

- Continued strong biological performance with good appetite and low mortality levels.
- Fully operational at industrial scale, steady state production volumes within reach.
- Farming costs decreasing on back of higher biomass production.

HARVEST

- Q4 harvest volume of 1,104 tonnes (HOG).
- 90 % superior share and tight weight concentration.
- Streamlined harvesting process and highly efficient value chain through processing partner Vikenco.

GUIDANCE

- Highly attractive market backdrop and well positioned to capitalize on expected record high salmon prices in 2024.
- Entering period typically associated with more downgrades for the industry Salmon Evolution price achievement expected to benefit from industry leading superior share.
- Q1 harvest volumes expected in the range of 800-1,000 tonnes HOG with substantial increase expected from Q2 and onwards following fully stocked farm at Indre Harøy.





