

Q1 2021 PRESENTATION



20 May 2021

DISCLAIMER

This presentation (the "Presentation") has been prepared by Salmon Evolution Holding ASA (the "Company" and together with is subsidiaries, the "Group") except where context herewise requires, solely for information purposes. This Presentation, and the information contained herein, does not constitute an offer or invitation to sell, or any solicitation of any offer to subscribe for or purchase any securities of the Company and neither the issues of the materials nor anything contained herein shall form the basis of or be relied upon in connection with, or act as an inducement to enter into, any investment activity, and do not constitute or form part of any offer, invitation or ecommendation to purchase, sell or subscribe for any securities in any jurisdiction.

This Presentation is furnished by the Company, and it is expressly noted that no representation, warranty, or undertaking, express or implied, is made by the Company, its affiliates or representative directors, officers, employees, agents or advisers (collectively "Representatives") as to, and no reliance should be placed on, the fairness, accuracy, completeness or correctness of the information or the opinions contained herein, for any purpose whatsoever. Neither the Company nor any of its affiliates or representatives shall have any responsibility or liability whatsoever (for negligence or otherwise) for any loss whatsoever and howsoever arising from any use of this Presentation or its contents or otherwise arising in connection with this Presentation. The Presentation comprise a general summary of certain matters in connection with the Group and do not purport to contain all of the information that any recipient may require to make an investment decision. These materials have not been approved, reviewed or registered with any public outhority or stock exchange. By attending a Presentation meeting or receiving these materials, you acknowledge that you will be solely responsible for your own assessment of the Company, the Group and its market position, and that you will conduct your own analysis and be solely responsible for forming or own even of the Company and its presents. Excipient should seek its own independent advice in relation to the contain or other specialist advice

This Presentation speaks as of the date hereof. All information in this Presentation is subject to updating, revision, verification, correction, completion, amendment and may change materially and without notice. None of the Company or its affiliates or representatives undertakes any obligation to provide the recipient with access to any additional information to update this Presentation or any information or to correct any inaccurates in any such information. The information contained in this Presentation single to update the reflect developments that may occur after the date of this Presentations. These materials do not purport to contain a complete description of the Group or the market(s) in which the Group operates, nor do they provide an audited valuation of the Group. The analyses contained in the Company will not assume any responsibility for any information other persons the Group or easen. The Group or a durboirzed any other person to person to person to person to person be preson to the Group or the Company will not assume any responsibility for any information other persons may provide any advected.


Matters discussed in this Presentation may constitute or include forward-looking statements. Forward-looking statements that are not historical facts and may include, without limitation, any statements preceded by, followed by or including words such as "aims", "anticipates", "believes", "can have", "continues", "could", "estimates", "expects", "intends", "likely", "may", "plans", "forecasts", "projects", "should", "target" "will", "would" and words or expressions of similar meaning or the negative thereof. These forward-looking statements involve known and unknown risks and uncertainties because they relate to events and depend an circumstances that may or may not occur in the future. The forward-looking statements involve known and unknown risks and uncertainties because they relate to events and depend an circumstances that may or may not occur in the future. The forward-looking statements involve known and unknown risks, uncertainties because they relate to events and depend an circumstances that may or may not occur in the future. The forward-looking statements involve known and unknown risks, uncertainties because they relate to events and depend an circumstances that may or may not occur in the future. The forward-looking statements involve known and unknown risks, uncertainties, contingencies and other important factors which are difficult or impossible to predict and are beyond its control. None of the Company or any of its Representatives provide any assumptions that the assumptions underlying such forward-looking statements are free from errors nor do any of them acceept any responsibility for the future accuracy of the opinions expressed in this Presentation or the actual occurrence of the forecasted developments. Forward-looking statements are not guaranteeing of future performance and such risks, uncertainties, contingencies and other important factors could cause the actual results of gratements are not guaranteeing of future performance and such risks, uncertainties, contingencies and other impo

These materials are not intended for distribution to, or use by, any person in any jurisdiction where such distribution or use would be contrary to local laws or regulations, and by accepting these materials, each recipient confirms that it is able to receive them without contravention of any unfulfilled registration requirements or other legal or regulatory restrictions in the jurisdiction in which such recipients resides or conducts business. In member states of the European Economic Area ("EEA"), the materials are directed at persons, who are "qualified investors" is adelined a Article 2(e) of the Prospectus Regulatory restrictions or a member and in the United Kingdown and integration and in the United Kingdown and integration and in the United Kingdown and integration and in the United Kingdown and integration and the united Kingdown and the securities relating to a construction to an offer to sell, or a solicitation of an offer to purchase, any securities in the United States, and the securities relating within Article 49(2) (a) to (d) of the Order; or (iii) often registered under the U.S. Securities Act of 1933, as amended (the "Securities Act") and may not be offered or sold within the United States absent registration or an applicable exemption from, or in a transaction not subject to, the registration requirements of the Securities Act. The materials are not for general distribution in or int

This Presentation is subject to Norwegian law, and any dispute arising in respect of this Presentation is subject to the exclusive jurisdiction of Norwegian courts with Romsdal City Court as first venue.



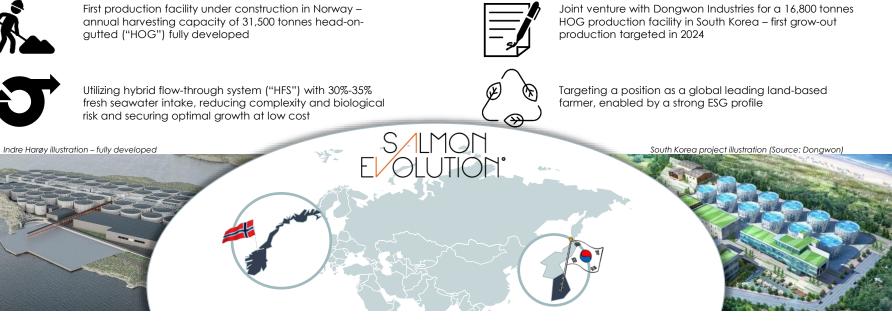
- Introduction and highlights
- Extending the ocean potential™
- Operations
- Financials
- Summary and outlook
- Appendices





SALMON EVOLUTION – EXTENDING THE OCEAN POTENTIAL

A Norwegian land-based salmon farming company with a goal to become a global supplier of high-quality and sustainable salmon





Q1 2021 HIGHLIGHTS

Q1 2021

- Construction of Phase 1 at Indre Harøy progressing according to plan on time and on budget
- Formalized K Smart joint venture with Dongwon Industries for 16,800 tons facility in South Korea
- Completed NOK 500m private placement in March strong interest from high quality Norwegian and international investors
- Converted to ASA Process for up-listing to Oslo Stock
 Exchange main list started expected Q3 2021
- Available cash of NOK 1,015 million at 31 March → NOK 3.35 per share


Post quarter events

- Signed committed term sheet for NOK 625 million bank debt financing package with Nordea, Sparebanken Vest and GIEK, securing a fully funded platform for Indre Harøy phase 1 and equity commitment for K Smart
- Appointed Odd Frode Roaldsnes as Head of Asia to work with Dongwon partnership and expansion opportunities in this high growth region





- Introduction and highlights
- Extending the ocean potential[™]
- Operations
- Financials
- Summary and outlook
- Appendices



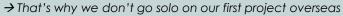


CONSERVATIVE APPROACH IN A "DISRUPTIVE INDUSTRY"



 \rightarrow That's why we start in Norway

International expansion can be accelerated with strong local partners





3

OPTIMIZED BIOLOGY WITH HFS TECHNOLOGY

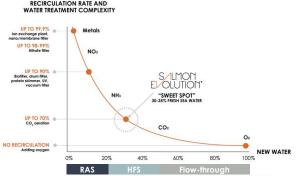
HYBRID FLOWTHROUGH ADVANTAGES

- No biofilters less complexity
- Each tank functions as one independent biozone
- Maintenance flexibility, separate cleaning and disinfecting between biomass transfers
- Easy to operate and reduced risk of technical accidents
- Area efficient



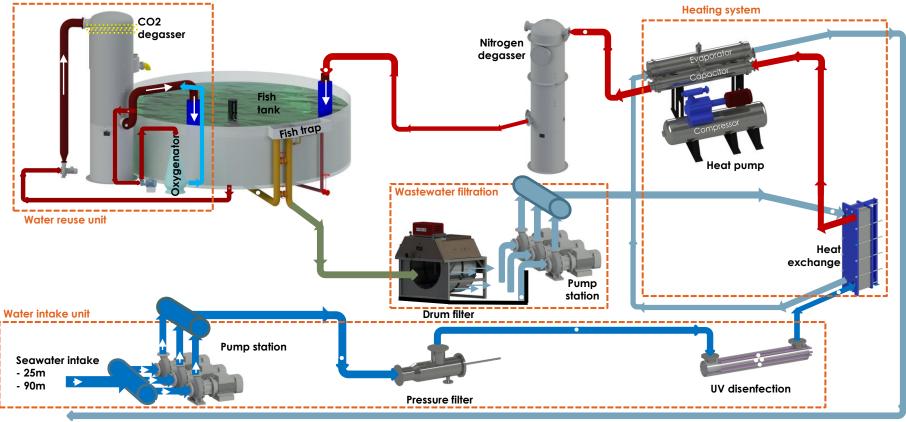
INCREASED COMPLEXITY ABOVE 65% RECIRCULATION

- Proven technology used in smolt production for decades
- Fresh seawater as primary water treatment source
- Optimal and stable production environment
- Minimal handling of the fish



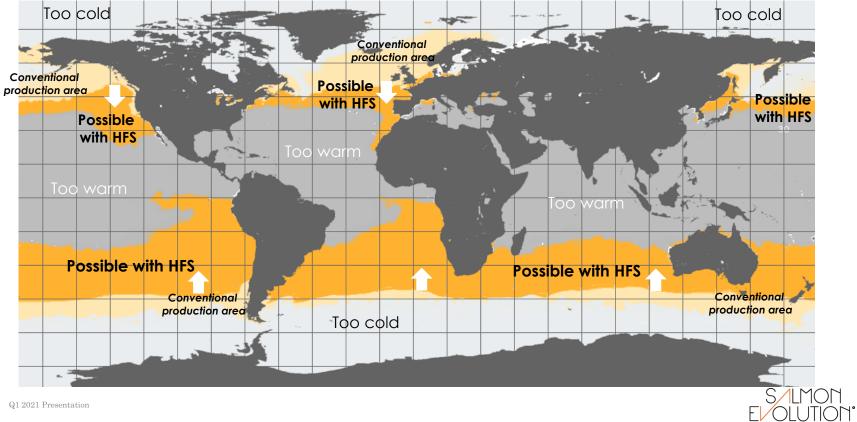


PROVEN HFS TECHNOLOGY AT INDUSTRIAL SCALE



Purified wasterwater

OUR TECHNOLOGY EXTENDS THE OCEAN POTENTIAL NEW AREAS POSSIBLE FOR LOW RISK PRODUCTION THROUGH USE OF HFS




- Introduction and highlights
- Extending the ocean potential™
- Operations Norway
- Financials
- Summary and outlook
- Appendices





INDRE HARØY CONSTRUCTION PROGRESS ACCORDING TO PLAN

- Assembly of fish tanks started
- Solid progress on water intake station
- Currently some 100 workers on site, increasing to approx. 200 this summer
- Managing the COVID-19 situation with the highest priority to safeguard employees, suppliers and partners
- The company remains on track for the first smolt release which is scheduled to be in March 2022 with first harvest in Q4 2022



Assembly of concrete elements for first fish tank at Indre Harøy



- Fish tank installation on time
- Phase 1 at Indre Harøy will consist of 12 fish tanks each with a diameter of 28 meter and a height of 13 meter
- Fully developed, Indre Harøy will consist of 48 fisk tanks with a combined cubic capacity of 240,000m3

•



- Solid progress on water intake station
- Two water intake pipes each with a diameter of 1.6m
 - Seawater intake at 25 and 90 meter water depth ensuring fresh and ideally tempered seawater free from sea lice

The seawater is pumped through UV-filters for cleansing and then distributed to the twelve independently connected fish tanks

At maximum capacity in phase 1, 245,000 litres are pumped per minute



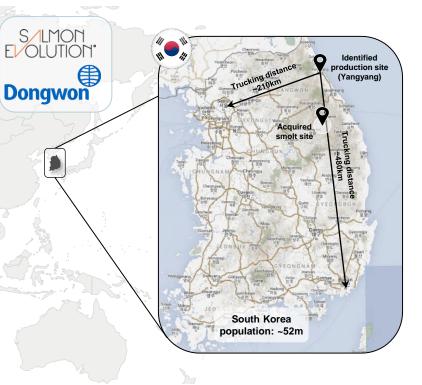
- Introduction and highlights
- Extending the ocean potential™
- Operations Korea
- Financials
- Summary and outlook
- Appendices





K SMART – SOUTH KOREA EXPANSION STARTED – 16.8KT JV WITH DONGWON

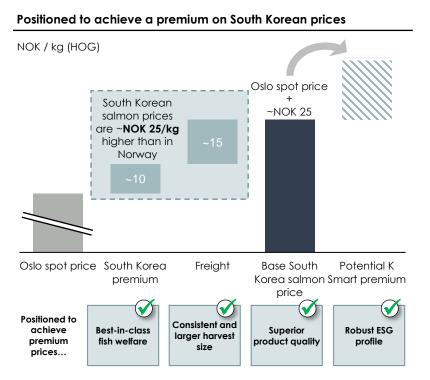
- K Smart JV with Dongwon Industries formalized end of March
- Ownership split 49/51% for SE and Dongwon, respectively
- Facility expected to be built in **two phases**, each phase with an annual harvest volume capacity of **8,400** tonnes (HOG), and a total production capacity of **16,800** tonnes (HOG)
- Target construction start for phase 1 during 2022 and first grow out production in 2024
- Highly attractive production site already identified in Yangyang on the northeast coastline of South Korea
 - Very good data on water quality
 - Stable and optimal natural temperatures enabling highly attractive capex and opex efficiency
 - All of South Korea within less than 1 day trucking distance securing unparalleled freshness vs. other available fresh salmon distribution chains
- Separate smolt site already acquired existing salmonids production already in place with significant scaling potential
- Initiated feasibility study for both the smolt site and the grow out site
- Retained Mr Odd Frode Roaldsnes as "Head of Asia"





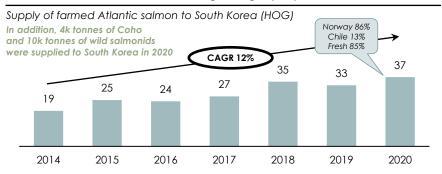


FIRST MOVER ADVANTAGE IN SOUTH KOREA – A FAST GROWING AND HIGH PAYING MARKET FOR SALMON WITH SOLID PRICE POTENTIAL

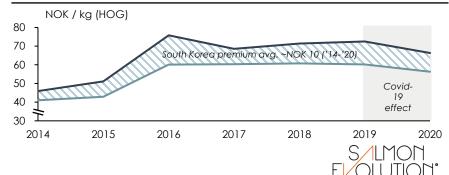


17 Q1 2021 Presentation

Salmon demand in South Korea is growing rapidly



Consistent premium pricing of salmon to South Korea



K SMART – KEY FIGURES

Summary of estimated KPIs for the South Korean JV facility¹⁾

ltem	Phase 1	Phase 2	Total	
Capex	NOK 1,400m	NOK 1,300m	NOK 2,700m	
Total project cost	NOK 1,600m	NOK 1,500m	NOK 3,100m	
SE equity requirement	NOK 200m	NOK 0m	NOK 200m	
Annual volume (HOG)	8,400t	8,400t	16,800t	
Capex / kg (HOG)	NOK ~165	NOK ~155	NOK ~160	
EBITDA cost / kg (HOG)	NOK 39-41	NOK 39-41	NOK 39-41	
EBIT cost / kg (HOG)	NOK 44-46	NOK 44-46	NOK 44-46	

Expected strong relative price achievement combined with cost efficient operations enable solid operating margins and high return on invested equity Dongwon to facilitate debt financing of K Smart at 75% loan to cost

Salmon Evolution's capital contribution of ~**NOK 200m** is expected to be sufficient to finance both phases

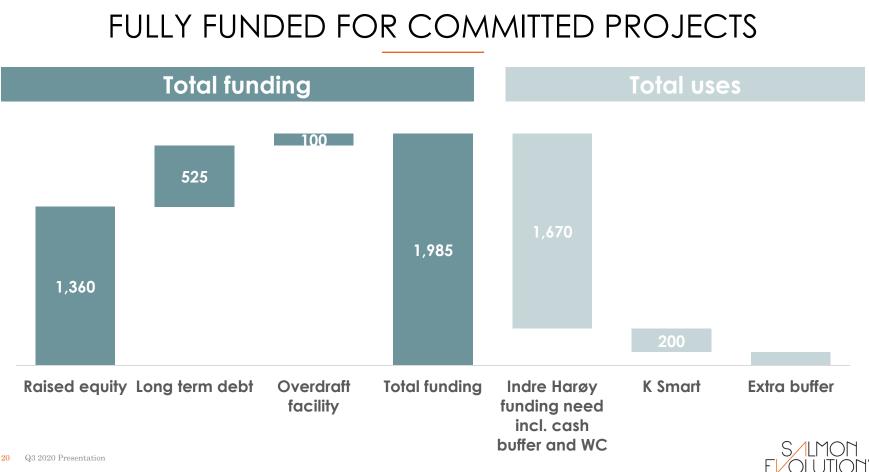
Phase 2 is expected to be financed with issuance of local debt financing and retained earnings from K Smart



- Introduction and highlights
- Extending the ocean potential™
- Operations
- Financials
- Summary and outlook
- Appendices







PROFIT & LOSS

Summary of result

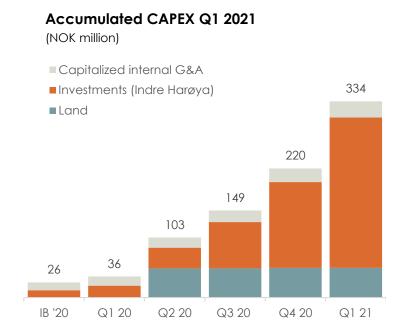
(figures in NOK 1000)	Q1 2021	Q1 2020	2020
Total operating income	0	30	704
Personnel expenses	-2 725	-2 117	-8 877
Depreciations	-363	-67	-550
Other operating expenses	-3 546	-1 754	-8 954
Operating profit (EBIT)	-6 634	-3 908	-17 676
Financial income	1 233	0	1 1 1 4
Financial expenses	-179	-8	-263
Financial expense - net	1 053	-8	850
Profit/loss before tax	-5 581	-3 916	-16 826
Income tax expense	0	0	0
Profit/loss for the period	-5 581	-3 916	-16 826

- Expenses mainly comprise personnel and other G&A
- Key management positions in place
- Increasing focus on implementation of quality systems, certifications, digital infrastructure and preparations for commercial activities
- Gradual build-up of organization during 2021 ahead of first smolt release in March 2022
- Ongoing tender for feed supplier selection



CAPEX INDRE HARØY

- On time and on budget
- Investments gradually increasing with higher workload and increased complexity on site
- Total CAPEX of NOK 114.1 million in Q1
 - NOK 109.9 million related to turnkey project with Artec Aqua
 - NOK 4.3 million capitalized personnel and shared cost
- Accumulated capex of NOK 334 million from project initiation in 2019



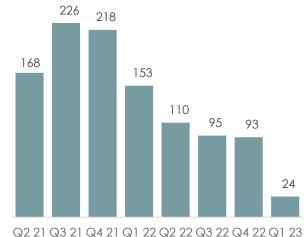


FINANCING RESERVATIONS SECURE PROJECT CONTROL

- Project turnkey-agreement with Artec Aqua includes clause for financing reservations until financing is secured
- In Q1 2021 the company committed contracts with subcontractors of NOK 114 million
 - Precast concrete elements
 - Energy installation- and plant
 - Fish-feeding system
- Payments will peak in Q3/Q4 2021







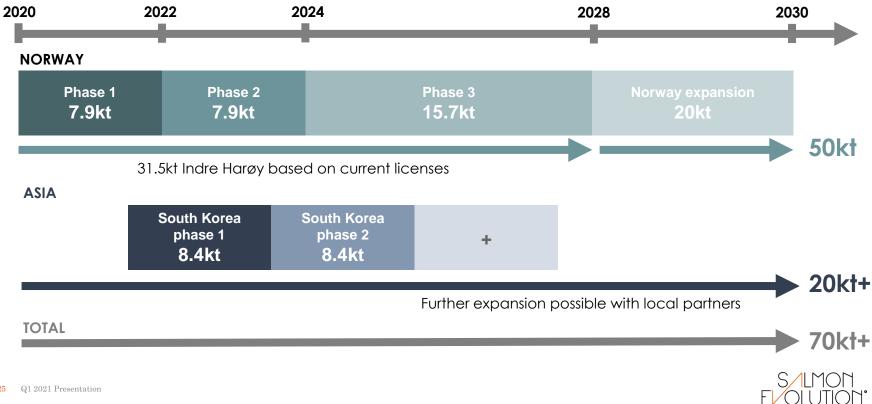


- Introduction and highlights
- Extending the ocean potential™
- Operations
- Financials
- Summary and outlook
- Appendices





ROADMAP TO 70,000 TONNES HOG



SUMMARY & OUTLOOK

- Construction of facility at Indre Harøy progressing according to plan – on time and on budget
- International ambitions JV with Dongwon formalized, with target construction start during 2022
- Global demand growth for salmon expected to continue
- Salmon Evolution's HFS technology addressing industry growth and ESG challenges
- Fully funded for committed projects






NEXT EVENT Q2 2021 19 AUGUST 2021

www.salmonevolution.no

Q&A



- Introduction and highlights
- Extending the ocean potential™
- Operations
- Financials
- Summary and outlook
- Appendices





A STEPWISE DEVELOPMENT OF STAND ALONE UNITS

Phase 1 • Land acquisition • Construction • Construction of 12 grow-out tanks • Construction • Production • Production • Production • Production • Production • NOK • 40.8/kg Phase 1 • Construction of 12 grow-out tanks • Construction • Production • Production • NOK • 40.8/kg Phase 2 • Construction of additional 12 grow-out tanks • Construction of smolt & hatchery facility • Construction of smolt & hatchery facility • Construction • Construction • Construction • Construction • Construction • NOK • 38.6/kg • Construction of additional 24 grow-out tanks • Construction of additional 24 grow-out tanks • Construction • Construction • Construction of 4 holding tanks • NOK • 15,700t HOG NOK 2.1 bn • 36.1/kg · 15,700t HOG NOK 2.1 bn · 15,700t HOG NOK 2.1 bn · 15,700t HOG NOK 2.1 bn · 15,700t HOG		Description	2020	2021	2022	2023	2024	2025	2026	2027	2028	Capacity	CAPEX	Cost***
- smolt release - smolt relea	Phase 1	Building of foundations	Dro du		on							~7,900t HOG	NOK 1.2 bn*	
Phase 2 Construction of additional 12 grow-out tanks NOK ~7.900t HOG NOK 1.2 bn** NOK 38.6/kg • Construction of smolt & hatchery facility • Production • Construction of additional 24 grow-out tanks • Construction • Construction <t< td=""><td></td><td></td><td></td><td></td><td>•</td><td></td><td></td><td>Production</td><td></td><td></td><td></td><td></td><td></td></t<>					•			Production						
Construction of additional 24 grow-out tanks	Phase 2	grow-out tanks Construction of smolt & hatchery 			Const				Production			~7,900† HOG	NOK 1.2 bn**	
grow-out tanks ~15 700t HOG NOK 21 bp									Production					
		grow-out tanks							Construction			~15 700+ 400	NOK 2.1 hn	NOK

Total

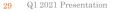
~31,500t HOG NOK 4.5 bn NOK 36.1

* Phase 1 related CAPEX only

** Smolt facility not included

*** Target EBIT cost at steady state full production volumes for each phase

First sales





DEBT FINANCING PACKAGE AT HIGHLY COMPETITIVE TERMS

Summary of bank debt term sheet

Lendons	 Nordea and Sparebanken Vest
Lenders	Partially guaranteed by GIEK
	 NOK 525 million senior secured credit facility which will be used to finance construction capex for Indre Harøy phase 1 (the "Construction Facility")
	 NOK 525 million in long term debt which will refinance the Construction Facility upon completion of Indre Harøy phase 1 and consisting of the following:
Credit Facilities	> NOK 385 million senior secured term loan facility with the Lenders (the "Term Loan Facility")
	NOK 140 million in a separate long term loan facility with a third-party lender (the "Third-Party Loan"). The Third-Party Loan will be subject to a coordination agreement with the Lenders and the Company has a separate process ongoing to secure and finalize this facility
	 NOK 100 million senior secured overdraft facility (the "Overdraft Facility") which will be used for working capital purposes, hereunder financing of biomass and receivables
Term and profile	• The Term Loan Facility will be repaid over a 15 year profile and have a 3 year term from completion of Indre Harøy phase 1 with 2x1 year extension options.
Other commercial terms	 Cost and covenant structure aligned with "traditional bank financing"
Conditions precent	 Credit committee approvals have been undertaken by both the Lenders and GIEK and the debt financing package is further subject to customary conditions precedent, including due diligence and finalization and signing of legally binding documentation.
Closing	Targeted Q2 2021



CASH FLOW

Cash flow summary

(figures in NOK 1000)	Q1 2021	Q1 2020	2020
Net cash flow from operating activities	-7 709	-4 182	-29 890
Net cash flow from investments activities	-104 608	-10 213	-146 092
Net cash flow from financing activities	479 609	0	802 664
Net change in cash and cash equivalents	367 292	-14 395	626 682
Cash and cash equivalents at start of			
period	647 806	21 124	21 124
Cash and cash equivalents at end of			
period	1 015 098	6 729	647 806

- NOK 500m private placement completed March 2021
- Signed committed term sheet with Nordea and Sparebanken Vest for NOK 625m debt financing package
 - Closing expected Q2 2021

