

Q4 2020 PRESENTATION

2 March 2021



DISCLAIMER

This presentation (the "Presentation") has been prepared by Salmon Evolution Holding AS (the "Company" and together with is subsidiaries, the "Group") except where context otherwise requires, solely for information purposes. This Presentation, and the information contained herein, does not constitute an offer or invitation to sell, or any solicitation of any offer to subscribe for or purchase any securities of the Company and neither the issue of the materials nor any investment of the part of any offer, invitation or recommendation to purchase, sell or subscribe for any securities in any jurisdiction.

This Presentation is furnished by the Company, and it is expressly noted that no representation, warranty, or undertaking, express or implied, is made by the Company, its affiliates or representative directors, officers, employees, agents or advisers (collectively "Representatives") as to, and no reliance should be placed on, the fairness, accuracy, completeness or correctness of the information or the opinions contained herein, for any purpose whatsoever. Neither the Company nor any of its affiliates or representatives shall have any responsibility or liability whatsoever (for negligence or otherwise) for any loss whatsoever and howsoever arising from any use of this Presentation or its contents or otherwise arising in connection with this Presentation. The Presentation comprise a general summary of certain matters in connection with the Group and do not purport to contain all of the information that any recipient may require to make an investment decision. These materials have not been approved, reviewed or registered with any public authority or stock exchange. By attending a Presentation meeting or receiving these materials, you acknowledge that you will be solely responsible for your own assessment of the Company, the Group and its market position, and that you will conduct your own analysis and be solely responsible for forming your own view of the Company and its prospects. Each recipient should seek its own independent advice in relation to any financial, legal, tax, accounting or other specialist advice

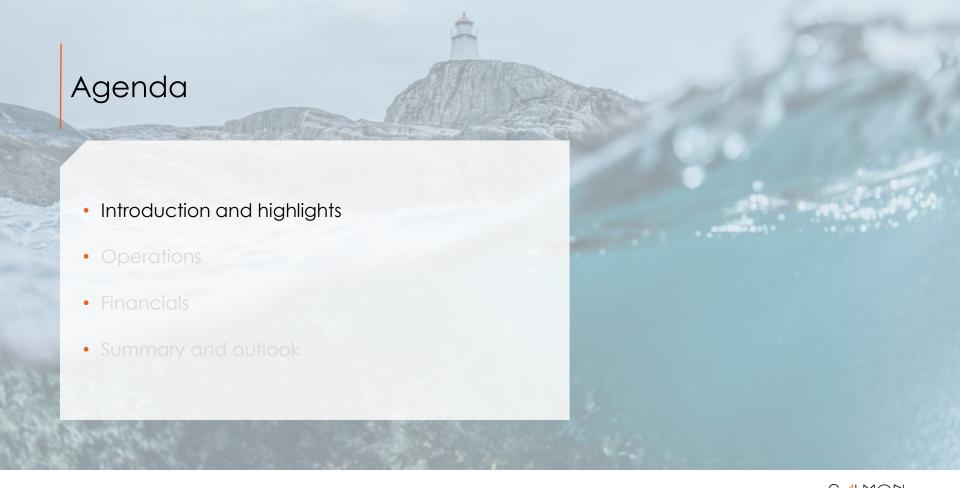
This Presentation speaks as of the date hereof, All information in this Presentation is subject to updating, revision, verification, correction, completion, amendment and may change materially and without notice. None of the Company or its affiliates or representatives undertakes any obligation to provide the recipient with access to any additional information or to update this Presentation or any information or to correct any inaccuracies in any such information. The information. The information contained in this Presentation should be considered in the context of the circumstances prevailing at the time and has not been, and will not be, updated to reflect developments that may occur after the date of this Presentation. These materials and not purport to contain a complete description of the Group or the market(s) in which the Group operates, nor do they provide an updated valuation of the Group. The analyses contained in these materials are not, and do not purport to be, appraisable of the assets, stock or business of the Group or any other person. The Company has not authorized any other person to provide any person to provide any other persons to the Group and the Company will not assume any responsibility for any information other persons may provide

Matters discussed in this Presentation may constitute or include forward-looking statements. Forward-looking statements are statements that are not historical facts and may include, without limitation, any statements preceded by, followed by or including words such as "aims", "anticipates", "believes", "can have", "continues," "could", "estimates", "expects", "intends", "likely", "may", "plans", "projects", "should", "target" "will", "would" and words or expressions of similar meaning or the negative thereof. These forward-looking statements reflect the Company's beliefs, intentions and current expectations concerning, among other things, the Company's potential future revenues, results of operations, financial condition, liquidity, prospects, growth and strategies. Forward-looking statements involve known and unknown risks and uncertainties because they relate to events and depend on circumstances that may or may not occur in the future. The forward-looking statements in this Presentation are based upon various assumptions, many of which are based, in turn, upon further assumptions were reasonable when made, these assumptions are inherently subject to significant known and unknown risks, uncertainties, contingencies and other important factors which are difficult or impossible to predict and are beyond its control. None of the Company or any of its Representatives provide any assurance that the assumptions underlying such forward-looking statements are free from errors nor do any of them accept any responsibility for the future accuracy of the opinions expressed in this Presentation or the actual occurrence of the opinions and statements are not guaranteeing of future performance and such risks, uncertainties, contingencies and other important factors could cause the actual results of operations, financial condition and liquidity of the Company or the industry to differ materially from those results expressed or implied in this Presentation by such forward-looking statements. No representation is made that any

These materials are not intended for distribution to, or use by, any person in any jurisdiction where such distribution or use would be contrary to local laws or regulations, and by accepting these materials, each recipient confirms that it is able to receive them without contravention of any unfulfilled registration requirements or other legal or regulatory restrictions in the jurisdiction in which such recipients resides or conducts business. In member states and the European Economic Area ("EEA"), the materials are directed at persons, who are "qualified investors" as defined in Article 2(e) of the Prospectus Regulation (Regulation (Regulation (Regulation (Regulation (Regulation (Regulation of Regulation)), and in the United Kingdom only at (i) persons having professional experience in matters relating to investments who fall within the definition of "investment professionals" in Article 19(5) of the Financial Services and Markets Act 2000 (Financial Promotion) Order 2005 (the "Order"); or (ii) high net worth entities falling within Article 49(2)(a) to (d) of the Order; or (iii) other persons to whom it may otherwise be lawfully communicated. The materials do not constitute an offer to sell, or a solicitation of an offer to purchase, any securities in the United States, and the securities action not subject to, the registeration requirements of the Securities Act of 1933, as amended (the "Securities Act") and may not be offered or sold within the United States absent registration or an applicable exemption from, or in a transaction not subject to, the registration requirements of the Securities Act. The materials are not for general distribution in or into the United States of America, but directed only at persons reasonably believed to be a "qualified institutional buyer", as defined in the Securities Act.

This Presentation is subject to Norwegian law, and any dispute arising in respect of this Presentation is subject to the exclusive jurisdiction of Norwegian courts with Romsdal City Court as first venue.





SALMON EVOLUTION – EXTENDING THE OCEAN POTENTIAL

A Norwegian land-based salmon farming company with a goal to be a global supplier of high quality and sustainable salmon from land-based facilities

- First production facility under construction in Norway, with annual harvesting capacity of 31,500 tonnes HOG fully developed
- Signed joint venture term sheet with Dongwon Industries for a 20,000 tonnes production facility in South Korea – first grow-out production targeted in 2024
- Utilizing hybrid flow-through ("HFS") system with 30%-35% fresh seawater intake, reducing complexity and biological risk and securing optimal growth at low cost
- Targeting a position as a global leading land-based farmer, enabled by a strong ESG profile
- On track for ~25,000 tonnes by 2024, clear roadmap to 70,000 tonnes by 2030
- Preparations for listing at Oslo Stock Exchange (main list) has started, and is expected to be materialized in Q2/Q3 2021



Indre Harøy illustration – fully developed



South Korea project illustration (Source: Dongwon)



Q4 2020 HIGHLIGHTS

Q4 2020

- Construction of Phase 1 at Indre Harøy progressing according to plan – on time and on budget
- Critical infrastructure completed including wastewater tunnel – project execution risk significantly reduced
- Received support of NOK 96.8 million from Enova
- Available cash of NOK 648 million at 31 December, NOK 2.95 per share

Post quarter events



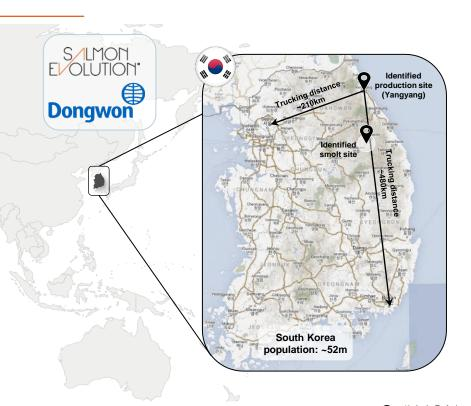
Indre Harøy, January 2021

- Signed joint venture term sheet with Dongwon Industries for 20,000 tonnes project in South Korea
- Constructive discussions with banks for long term debt financing of phase 1 at Indre Harøy committed term sheet expected finalized Q1/Q2 2021



SOUTH KOREA EXPANSION STARTED – 20KT JV WITH DONGWON

- SE has entered into a term sheet for a JV¹⁾ ("K Smart") with seafood giant Dongwon Industries ("Dongwon") to develop, construct and operate a 20,000 tonnes LWE land-based salmon farming facility in South Korea using SE's technology and competence
- Ownership split 49/51% for SE and Dongwon, respectively
- Facility expected to be built in two phases, each phase with an annual harvest volume capacity of 8,400 tonnes (HOG)
- Target construction start for phase 1 during 2022 and first grow out production in 2024
- Highly attractive production site already identified in Yangyang on the north east coastline of South Korea
 - Very good data on water quality
 - Stable and optimal natural temperatures enabling highly attractive capex and opex efficiency
 - All of South Korea within less than 1 day trucking distance securing unparalleled freshness vs. other available fresh salmon distribution chains
- Separate smolt site also identified existing salmonids production already in place with significant scaling potential

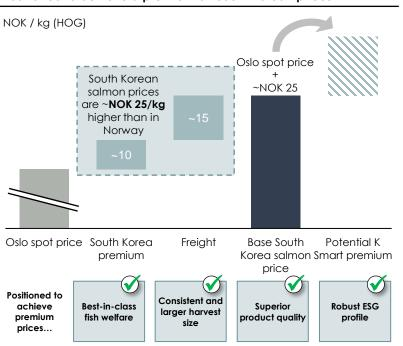




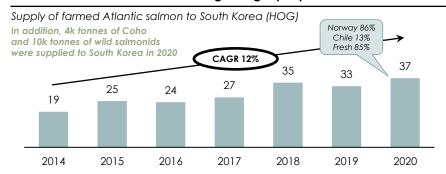
FIRST MOVER ADVANTAGE IN SOUTH KOREA – A FAST GROWING AND HIGH PAYING MARKET FOR SALMON WITH SOLID PRICE POTENTIAL



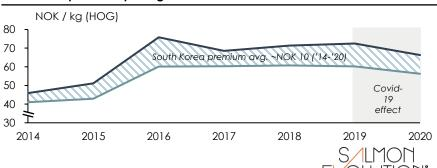
Positioned to achieve a premium on South Korean prices



Salmon demand in South Korea is growing rapidly



Consistent premium pricing of salmon to South Korea



K SMART – KEY FIGURES

Summary of estimated KPIs for the South Korean JV facility¹⁾

Item	Phase 1	Phase 2	Total	
Capex	NOK 1,400m	NOK 1,300m	NOK 2,700m	
Total project cost	NOK 1,600m	NOK 1,500m	NOK 3,100m	
SE equity requirement	NOK 200m	NOK 0m	NOK 200m	
Annual volume (HOG)	8,400t	8,400t	16,800t	
Capex / kg (HOG)	NOK ~165	NOK ~155	NOK ~160	
EBITDA cost / kg (HOG)	NOK 39-41	NOK 39-41	NOK 39-41	
EBIT cost / kg (HOG)	NOK 44-46	NOK 44-46	NOK 44-46	

Expected strong relative price achievement combined with cost efficient operations enable solid operating margins and high return on invested equity

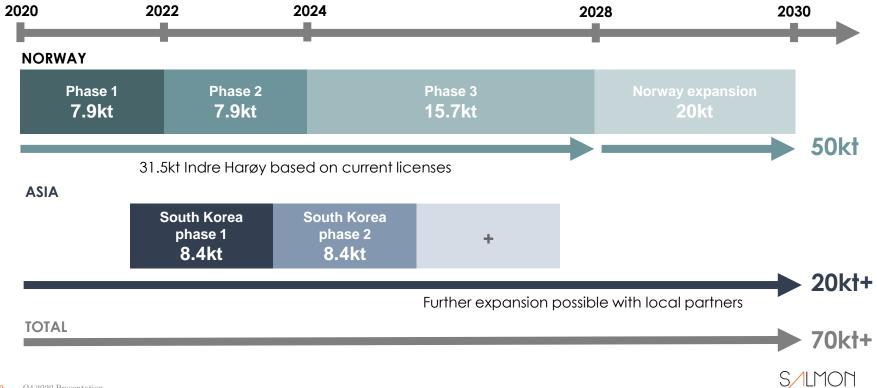
Dongwon to facilitate debt financing of K Smart¹⁾


Salmon Evolution's capital contribution of ~NOK 200m is expected to be sufficient to finance both phases

Phase 2 is expected to be financed with issuance of local debt financing and retained earnings from K Smart



ROADMAP TO 70,000 TONNES HOG







CONSERVATIVE APPROACH IN A "DISRUPTIVE INDUSTRY"

Biology is the most important consideration

→ Shown through our choice of technology

There is much to learn, even though we have decades of experience
→ That's why we start in Norway

International expansion can be accelerated with strong local partners

That's why we don't go solo on our first project overseas



OPTIMIZED BIOLOGY WITH HFS TECHNOLOGY

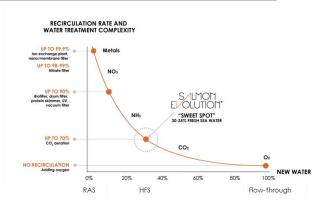
HYBRID FLOWTHROUGH ADVANTAGES

- Separate production tanks secure bio-control
- Maintenance flexibility, separate cleaning and disinfecting between biomass transfers
- Low complexity easy to operate and reduced risk of technical accidents
- No biofilters
- Area efficient



INCREASED COMPLEXITY ABOVE 65% RECIRCULATION

- Known technology
- HFS with fresh sea water being replaced every 4th hour
- Optimal production environment
- Minimal handling of the fish





PROJECT STATUS INDRE HARØY

- Construction progress in accordance with plan
- Wastewater tunnel completed
- Blasting work for fish-tanks and buildings completed
- Currently some 80 workers on site, increasing to approx. 200 this summer
- Managing the COVID-19 situation with its highest priority to safeguard employees, suppliers and partners
- The company remains on track for the first smolt release which is scheduled to be in March 2022 with first harvest in Q4 2022



Blasting work for wastewater tunnel



- Preparations for installation of first four fish tanks well underway
 - first centre column installed 23 February
- Phase 1 at Indre Harøy will consist of 12 fish tanks each with a diameter of 28 meter and a height of 13 meter
 - fully developed, Indre Harøy will consist of 48 fisk tanks with a combined cubic capacity of 240,000m3

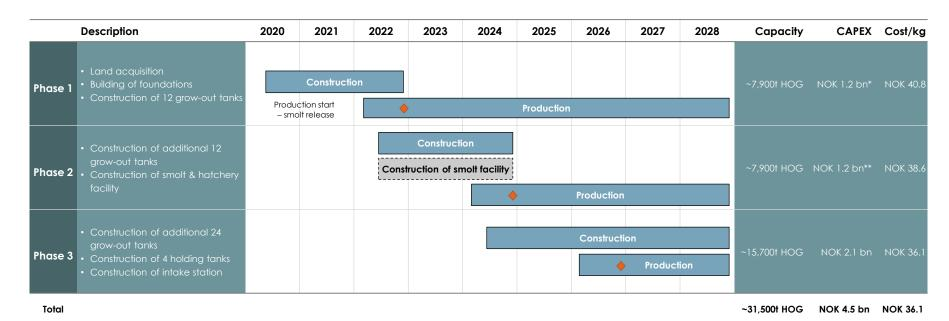








A STEPWISE DEVELOPMENT OF STAND ALONE UNITS




^{*} Phase 1 related CAPEX only



^{**} Smolt facility not included

[♦] First sales





PROFIT & LOSS

Summary of result

(figures in NOK 1000)	Q4 2020	Q4 2019	YTD 2020	YTD 2019
Total operating income	0	0	704	-175
Personnel expenses	-2,034	-2,265	-8,877	-3,754
Depreciations	-337	-91	-550	-181
Other operating expenses	214	-1,570	-8,954	-7,752
Operating profit (EBIT)	-2,158	-3,926	-17,676	-11,862
Financial income	1,113	622	1,114	622
Financial expenses	-147	-9	-263	-30
Financial expense - net	966	614	850	593
Profit/loss before tax	-1,192	-3,313	-16,826	-11,269
Income tax expense	0	0	0	0
Profit/loss for the period	-1,192	-3,313	-16,826	-11,269

- Expenses mainly comprise personnel and other G&A
- Key management positions in place
- Increasing focus on implementation of quality systems, certifications, digital infrastructure and preparations for commercial activities
- Gradual build-up of organization during 2021 ahead of first smolt release in March 2022

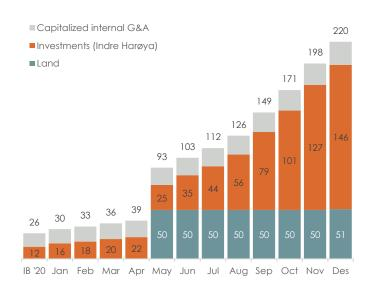


CAPEX INDRE HARØY

- On time on budget
- Investments gradually increasing with higher workload and increased complexity on site
- Total CAPEX of NOK 71.8 million in Q4
 - NOK 68.3 million related to turnkey project with Artec Aqua
 - NOK 3.2 million capitalized personnel and shared cost
- Accumulated capex of NOK 220 million from project initiation in 2019

Accumulated CAPEX YE 2020

(NOK million)





CASH FLOW

Cash flow summary

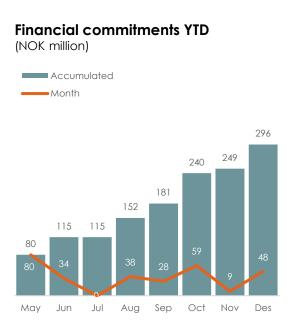
(figures in NOK 1000)	Q4 2020	Q4 2019	YTD 2020	YTD 2019
Net cash flow from operating activities	-8,311	4,746	-29,890	-2,553
Net cash flow from investments activities	-58,755	-14,732	-146,092	-25,021
Net cash flow from financing activities	6,094	-1,479	802,664	48,328
Net change in cash and cash equivalents	-60,972	-11,464	626,682	20,753
Cash and cash equivalents at start of period	708,778	32,588	21,124	370
Cash and cash equivalents at end of period	647,806	21,124	647,806	21,124

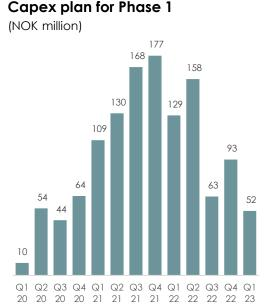
- Solid funding base secured during 2020
 - NOK 40 million bank debt drawn in Q4 2020
 - NOK 500 million equity issue in connection with Euronext Growth listing
 - NOK 50 million equity investment from Dongwon in July 2020
 - NOK 258 million equity issue in March 2020
- Increasing appetite amongst banks for land-based salmon farming



FINANCING RESERVATIONS SECURE PROJECT CONTROL

- Project turnkey-agreement includes clause for financing reservations until financing is secured
- In Q4 2020 the company committed contracts with subcontractors of NOK 116 million
 - Precast concrete elements
 - Energy installation- and plant
 - Fish-feeding system
- Payments will peak in Q4 2021

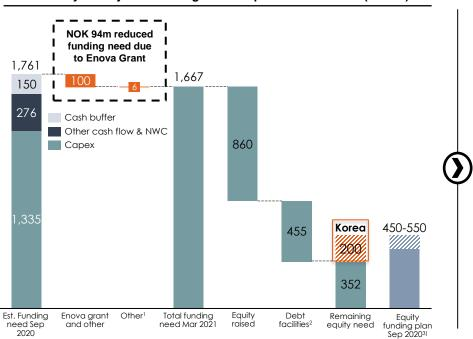






IMPROVED EQUITY FUNDING FLEXIBILITY FOLLOWING FOCUSED PROJECT EXECUTION, STRONG COST CONTROL AND RECEIVED GRANTS

Indre Harøy I - Project cost bridge from Sep 2020 to Mar 2021 (NOKm)



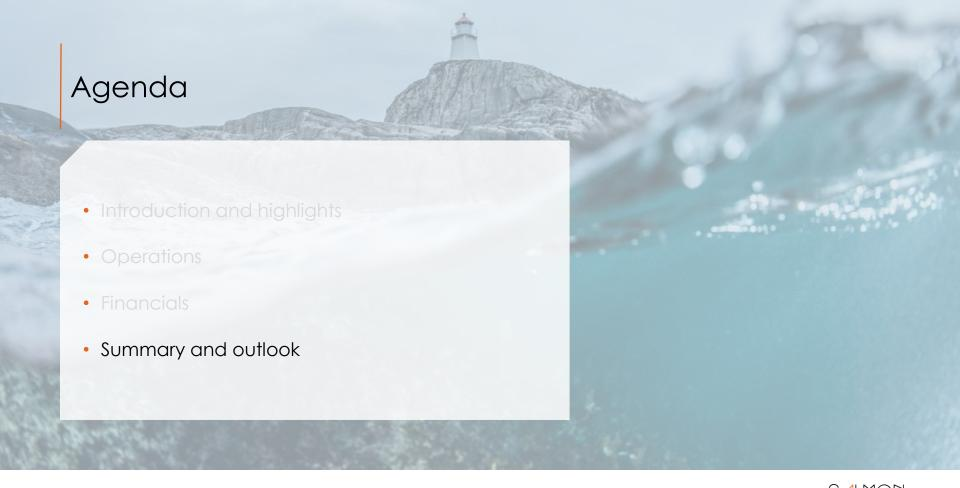
- Received total grants of NOK 111 million in 2020 -Continuously monitoring opportunities to apply for public funding and grants
 - Granted funding commitments from Enova of NOK 96.8 million
 - Granted NOK 14 million in SkatteFUNN tax incentive scheme
- Project visibility significantly strengthened during last 6 months
- Total raised equity of NOK 860 million of which NOK 810 million in 2020
- Remaining equity need for Indre Harøy reduced, enabling financing of South Korea project within existing equity funding plan
- Constructive discussions with banks for long term debt financing at Indre Harøy, committed term sheet expected finalized during Q1/Q2 2021



Q4 2020 Presentation

²⁾ Assuming NOK 400m in long term bank debt and NOK 55m in working capital facility

³⁾ As guided in Admission Document in connection with the listing on Euronext Growth in September 2020





SUMMARY & OUTLOOK

- Construction of facility at Indre Harøy progressing according to plan – on time and on budget
- International ambitions. JV term sheet with Dongwon formalized, with target construction start during 2022
- Global demand growth for salmon expected to continue
- Salmon Evolution's HFS technology addressing industry growth and ESG challenges
- Solid funding supported by committed owners







